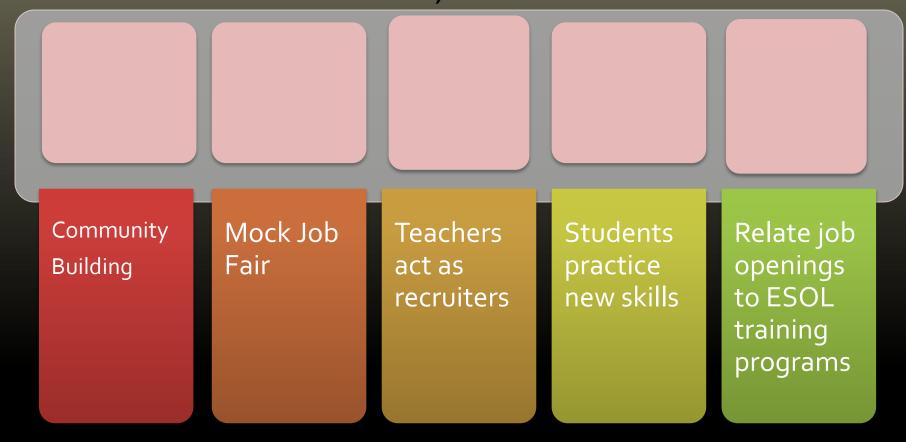
Mock Job Fair – MVMS November 14, 2016



Getting started

Obtain By email Brainstorm ideas Select teacher with teachers and and in date! site administrator feedback person Incorporate Create program plan changes Decide on **Email** Logistics Present to start and plan teachers end time

But wait, ... The mock job fair might not benefit my students.... Yes it will!

Beginning –
introduce self, shake
hands, talk with
other
teachers/students

Intermediate – introduce self, shake hands, talk about your skills Intermediate II – Create resume and bring to the event

Each student can benefit regardless of level

But wait, ... Some students are not looking for a job... This is true. So think about....

Information about community resources

Information about fun events at Montgomery College

Volunteer opportunities

Networking – help another student

College and Career Coach

Program Plan

Classroom Activity

Job Descriptions

All posters

Evaluations

MC handouts materials

Creating job descriptions

 Use Indeed to find job titles and edit the listing to simplify



 Job titles = Montgomery College training programs

Work Plus! English and Basic Skills for Jobs











Recruiters

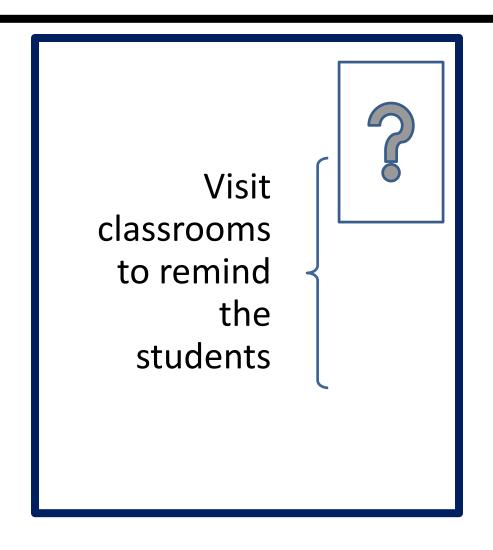
• Teachers select the job title they want

Act as a recruiter





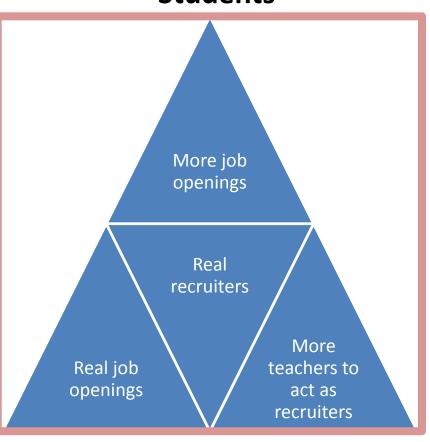
Don't Forget - Day Before Event



Evaluation/Suggestions

Teachers Students

Hold in the beginning of the session, the mock job fair builds community and helps students feel more connected



Additional ideas

Show students job search websites, talk about importance of networking

Have information or rep from WorkSource Montgomery

Logistics – 1 hour event

Everyone worked as a team, to move desks, hang posters, clean-up and encourage participation.