Workshop for the 17th AELG Conference

"Speaking/Listening Activity: Building Student Confidence in Vowel Sound Pronunciation"





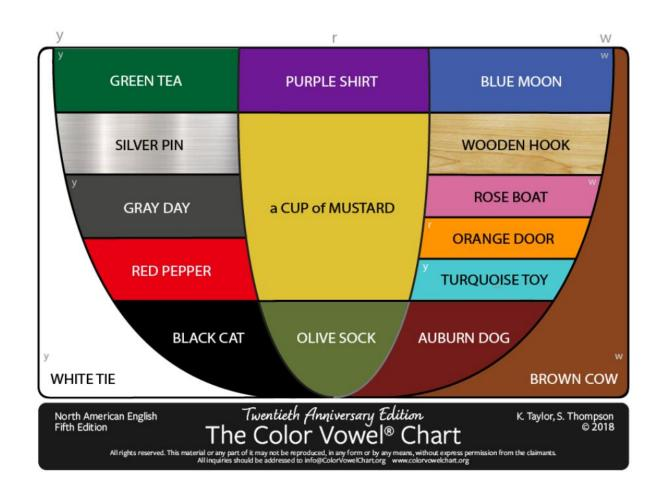
Date: April 20th, 2024

Presenter: MJ Park

Welcome to the 'Color Vowel Chart' Yoga Time!



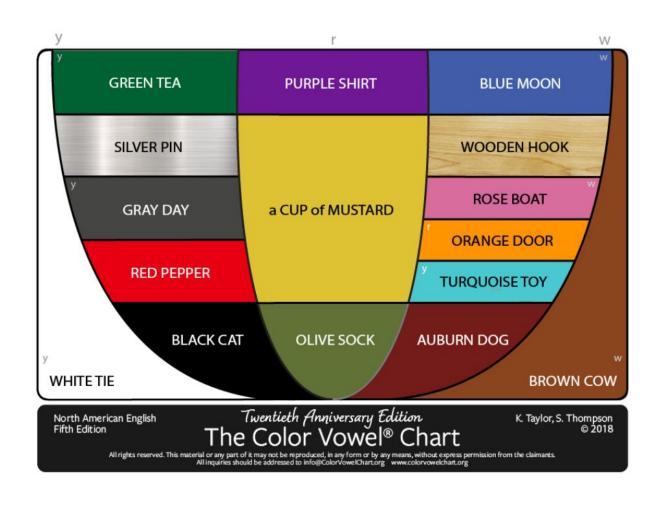
This is the 'Color Vowel Chart'!



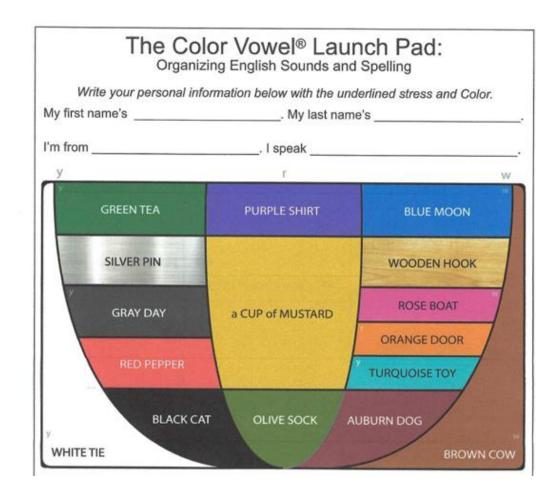
Ready to Yoga?



Let's practice the 'Color Vowel Chart'!



Color Vowel Launch Pad



Let's practice more!

Yoga and Chant

Word Yoga

- Green Tea
- Silver Pin
- Gray Day
- Red Pepper
- Black Cat
- White Tie

- It's me, it's me! Green tea, it's me!
- It's simple, it's simple! Silver Pin, it's simple!
- That's great, that's great! Gray day, that's great!
- Together, together! Red pepper, together!
- At last, at last! Black cat, at last!
- I like it, I like it! White tie, I like it!

Can you create your own yoga and chant?

Word Yoga

- Purple Shirt
- A Cup of Mustard
- Olive Sock
- Blue Moon
- Wood Hook
- Rose Boat
- Orange Door
- Turquoise Toy
- Auburn Dog

Let me know your examples!

Word Yoga

- Purple Shirt
- A Cup of Mustard
- Olive Sock
- Blue Moon
- Wood Hook
- Rose Boat
- Orange Door
- Turquoise Toy
- Auburn Dog

- ______, Purple Shirt
- _______, A Cup of Mustard
- _____, Olive Sock
- ______, Blue Moon
- ______, Wood Hook
- ______, Rose Boat
- ______, Orange Door
- ______, Auburn Dog

Here are Karen's examples!

Word Yoga

- Purple Shirt
- A Cup of Mustard
- Olive Sock
- Blue Moon
- Wood Hook
- Rose Boat
- Orange Door
- Turquoise Toy
- Auburn Dog
- Brown Cow

- That's perfect, That's perfect, Purple Shirt, That's Perfect!
- I love it, I love it, a Cup of Mustard, I love it!
- Com' on, Com' on, Olive Sock, Com' on!
- And you, and you, Blue Moon, and You!
- Looks good, Looks, good, Wooden Hook, Looks good!
- I know, I know, Rose Boat, I know!
- Of course, Of course, Orange door, Of course!
- Enjoy it, Enjoy it, Turquoise Toy, Enjoy it!
- Call me, Call me, Auburn Dog, Call me!
- I found it, I found it, Brown Cow, I found it,

Thank you for sharing!

Your ideas matter!



Will you try this CVC yoga in class?







Thanks for coming!



Have a great conference!

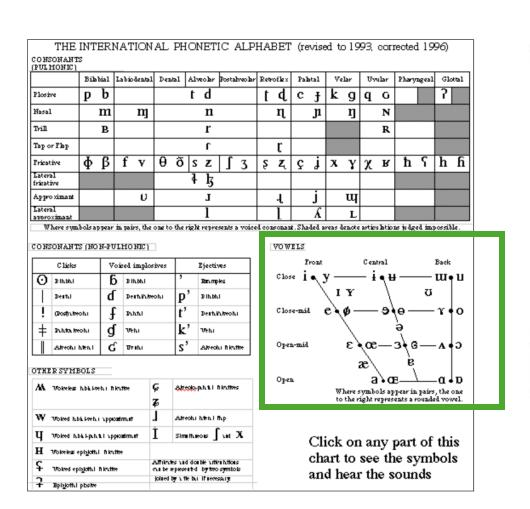
Backgrounds

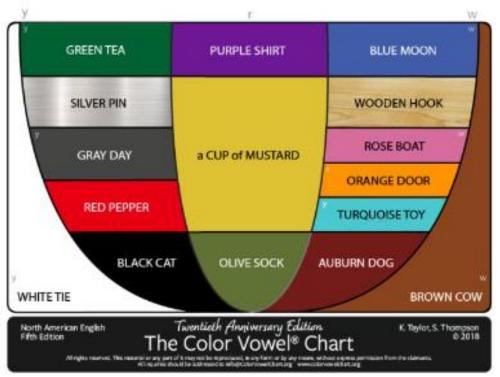
More about the 'Color Vowel Chart'

MJ's Background

 MJ Park has taught ESL and GED classes for many years, but she is also a nonnative English speaker. Sensing non-native speakers' nervousness from mispronunciation, she has used the famous 'Color Vowel Chart' by Karen Taylor since 2013 for the students' accent reduction purposes. She has found the effectiveness of this tool for students who are not familiar with American English vowels. MJ thinks it is a powerful warm-up activity whenever there is a speaking or conversation activity in class. Students love to train and relax their tongues for more accurate American English sounds to minimize miscommunication caused by mispronunciation. She will present the 'Color Vowel Chart' with a free website version and practice it with CVC yoga which could lessen students' stress before their nervous speaking class.

Which one looks less stressful?





'Color Vowel Chart' Company



Courses

Who We Help

About

Resources

Get Started

Welcome to innovation.

When was the last time you attended an **amazing** professional conference?

English language teachers from around the world are coming together on April 5th and 6th in Washington DC to build on their shared interests in spoken English, pronunciation, phonological awareness, effective teaching, learner-centered instruction, and the Color Vowel® Approach.

Download and share our conference flyer.

Visit the conference homepage.

Registration is now open for this unique two-day event. Join us!

Learn more and register.



Shop

The 'Color Vowel Chart' Creator, Karen

 Karen Taylor created the Color Vowel[®] Chart at the University of Maryland in 1999. Karen's international teaching assistants appreciated the way it helped them to pronounce academic and technical vocabulary. Shirley Thompson piloted the Chart with international students at George Washington University.



Color Vowel Chart from colorvowel.com

The Color Vowel® Chart

is more than a powerful visual tool; it is the touchstone of the Color Vowel® Approach, a collection of powerful brain-based strategies for discovering, practicing, and mastering the rhythm and sound of English.

Tap on each Color below to hear the vowel sound.

Color Vowel Yoga



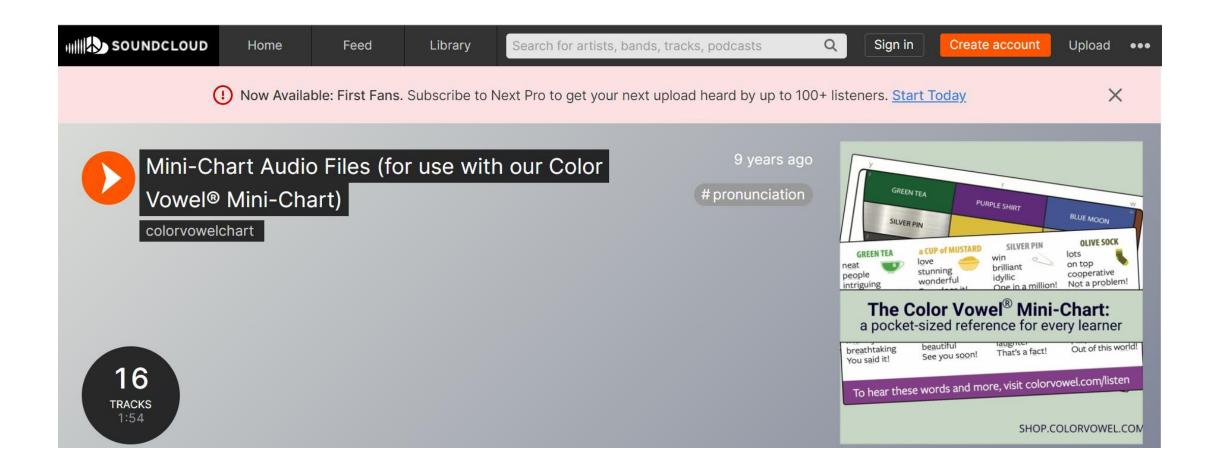
YEAH! The CVC Represent Your Mouth



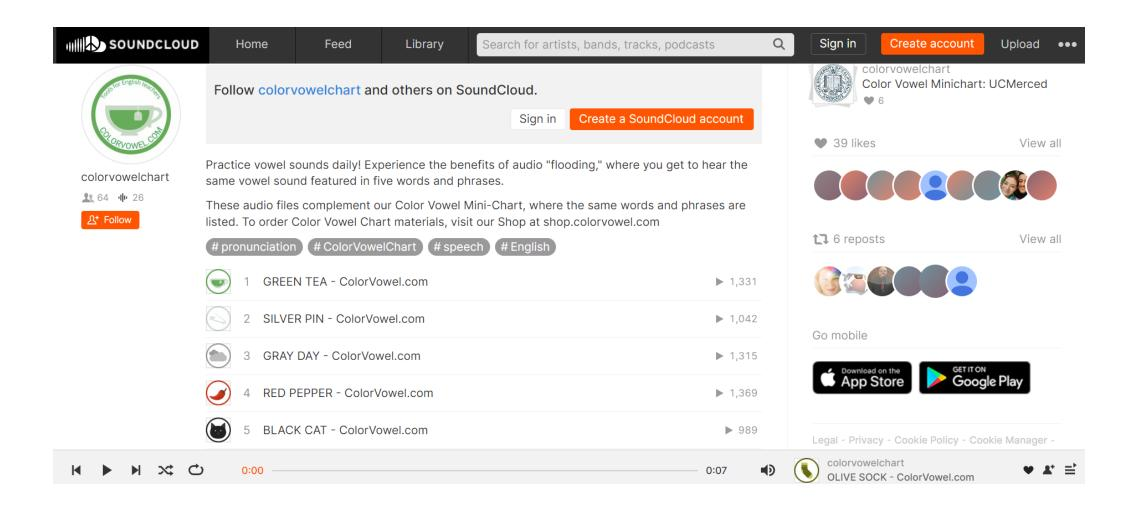
Accessible.

Color Vowel® combines visual, aural, and kinesthetic strategies for powerful learning.

Color Vowel Mini-Chart Audio Files



You can practice with 16 audio files!



Teach the Rhythm of English with Color Vowel®

Teach the Rhythm of English with Color Vowel®







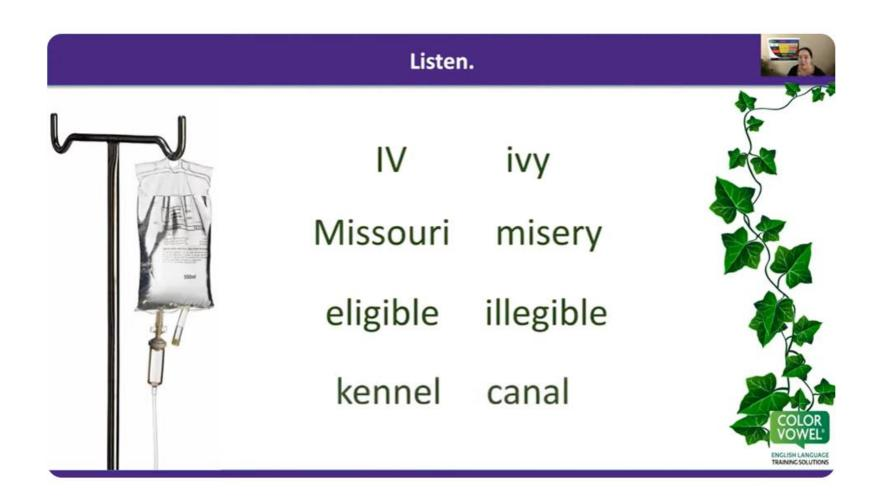


presented by Karen Taylor

ColorVowel.com

- Stories from the teachers and students
- A little longer video:)

Can you differentiate?



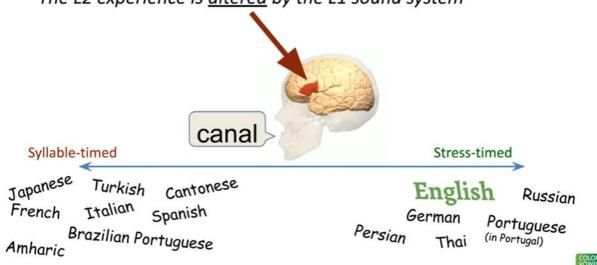
The Brain

influences L2 pronunciation

This is Broca's Area.



Broca's controls speech perception and production. The L2 experience is <u>altered</u> by the L1 sound system



Teach the Rhythm of English with Color Vowel®



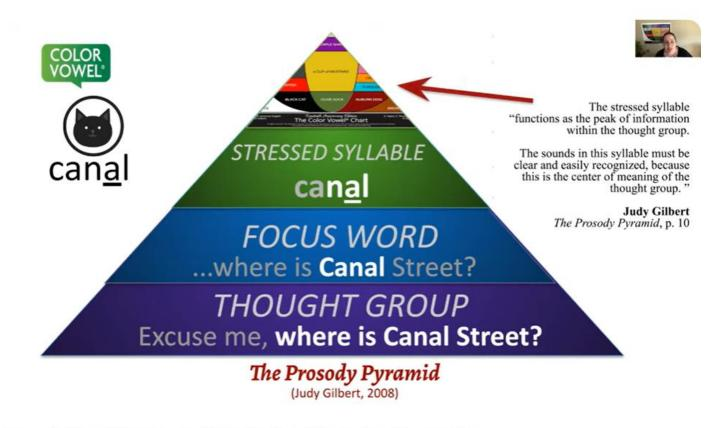






What is stress?

and how does it relate to rhythm?



Teach the Rhythm of English with Color Vowel®

What would you like to do some for students?



Get Started!

Look for our money-saving starter bundle suggestions below each item.

Shop our products →



Gamify Your Classroom!

Our patented learning process is built into our innovative pronunciation and literacy game COLOR it out!



Teach with Color Vowel®!

Our materials make it easy to incorporate Color Vowel® strategies and activities in your classroom.

Buy our game →

Will you use some of these?
Karen says, 'It's like the Azar's
Grammar Book'.
You can use it if you put in the
copyright information.