Beginner

What a Wonderful World

Louis Armstrong

Before listening

(Note: Students should know colors) Important vocabulary- Draw a picture, define, or translate on your paper. Trees Bloom World Blessed Sacred Wonderful Rainbow Sky Shaking hands Crying Grow

Listening https://www.eslvideo.com/quiz.php?id=34045

After listening

Conversation in groups

- How does the singer feel?
- What does he see?
- What does the singer hear?
- What color are the trees?
- What color are the roses?
- What color is the sky?
- What color are the clouds?
- What do his friends do? What do the babies do?

Don't Worry Be Happy


Before listening:

Pronunciation:			
Match the words that	rhyme and define/translate the words		
Style	Bed		
Trouble	Smile		
Head	Note		
Frown	Double		
Late	Down		
Wrote	Litigate		

Poll using Zoom poll function, polleverywhere, menti meter

Sing! Incorporate songs and music into your classroom even if you can't hold a tune *Carmen Durham and Janet Hughes, Conference Spring 2020 (carmen.durham@montgomerycollege.edu)*

- How do you feel today?
- What makes you worried? Happy?



Listening:

Take the quiz and Karaoke

https://www.lyricsgaps.com/exercises/mode/1990/Bobby%20McFerrin/Don't%20Worry%20Be%20Happy

After listening:

- Find reasons for feeling worried mentioned in the song?
- How can you solve these problems?
- Idioms: Does the idiom mean happy, sad, worried, or nervous?
 - \circ On cloud nine
 - Over the moon
 - A lump in my throat
 - I feel blue
 - o Time of my life
 - My heart sank

Beginner to Intermediate

Wavin' Flag

K'naan

Before listening

freedom champions celebration rejoice stronger waving' flag wave your flag

Grammar: Write the comparative and superlative forms of each adjective

Sing! Incorporate songs and music into your classroom even if you can't hold a tune Carmen Durham and Janet Hughes, Conference Spring 2020 (carmen.durham@montgomerycollege.edu) Old (older, oldest) Strong

Far

Hard

Other grammar:

- Write out the contractions in the song (it's \rightarrow it is)
- Focus on the future tense and then have students fill in the blanks with the future

Listening https://www.eslvideo.com/quiz.php?id=16913

After listening

Conversation with groups

- What is the main idea of the song? (What is this song about?)
- What do you think a flag represents?
- Do you like this song? Why or why not?
- What colors are on the US flag? On the Maryland flag? On the flag from your home country or you family's country?

My heart will go on

Celine Dion

Before listening

(students should know body parts)

1. Have you seen the movie Titanic? Did you like it? When did you see it? Etc.

Vocabulary: Match with the meaning.

1. Dreams	A. for all time in the future
2. Distance	
	B. the length of space between two places
3. Spaces	C. an empty area
4. Touch	D. stories in your head while you sleep
5. Let go	E. a feeling you get when you are very afraid
6. Hold on	F. to stop holding something
7. Fear	G. to keep something you have
8. Forever	H. to put your hand on something

Vocabulary: Which body part do you use for these functions.

1. smell/breathe	A. eyes
2. hear/listen	B. ears
3. Touch/point	C. nose
4. Beat/feel	D. head
5. Taste/lick	E. tongue
6. See/wink	F. heart
7. Nod/shake	G. finger
8. Bite	H. tooth
9. Hold	I. arms

Sing! Incorporate songs and music into your classroom even if you can't hold a tune *Carmen Durham and Janet Hughes, Conference Spring 2020 (carmen.durham@montgomerycollege.edu)* Listening

Listen to the song and check (\checkmark) the words you hear.

Listen to the song and answer the questions: <u>https://eslvideo.com/quiz.php?id=2924</u>

After listening:

- What does the singer dream about?
- Do you have someone you love who lives far away from you? How do you *keep in touch* (communicate with them)?

Intermediate to Advanced

9 to 5 **Dolly Parton**

Before listening:

Write the word under the picture, then listen to the song and put them in the order they appear.



Match the vocab/phrases with the correct definition:

- 1. tumble
- 2. stumble
- 3. yawn
- 4. stretch
- 5. get by
- 6. in the same boat
- 7. ladder (of a career)
- 8. shatter
- 9. the tide's gonna turn
- 10. your ship will come in

- a) to extend oneself or something to its full length
- b) to be lucky
- c) to walk unsteadily
- d) a deep involuntarily opening of the mouth due to tiredness or boredom
- e) to fall
- f) to impair or destroy
- g) to be in a smililar situation
- h) a metaphor for job promotion
- i) the trend is going to change
- j) to manage to live on very little money

Listening:

Listen to the song and put the lines in order. Work together with your classmates and write the number on the screen using the Zoom editing tool.

After listening:

Conversation:

- Do you think the singer is happy about her job? Why or why not? Provide evidence (specific examples) from the song lyrics.
- What is the main idea of the song?
- Is your work schedule 9-5? What is the ideal work schedule? Why?

Before listening:

Define these words Too much Make it Leave behind (left behind) Star His world Gonna Gotta / Got to go

Listening https://www.eslvideo.com/quiz.php?id=35259

After listening

Conversation:


- 1. Why is the main character leaving Los Angeles? Where is he going? Who is traveling with him?
- 2. What do you think the main character will find when he gets back to Georgia? Do you think things have changed in the community where he used to live, or will his community be the same?
- 3. Have you ever felt like the main character? Is there a time you went back to a community where you used to live? What was your experience like?
- 4. Did you like the song? Why or why not? What did you think of their clothing?

PWC5 Adult Education ESOL Program Our Voices, Our Lives, Our Community Curriculum

Handout A

soccer goal

Goals



football **goal**

basketball goal

You Can Get It If You Really Want By Jimmy Cliff

(CHORUS:)

You can get it if you really want You can get it if you really want You can get it if you really want But you must try, try and try, try and try

You'll succeed at last!

Persecution you must bear Win or lose, you've got to get your share Got your mind set on a dream You can get it though hard it may seem now

(CHORUS)


I know it. Listen!


Rome was not built in a day

Opposition will come your way

But the harder the battle, you see It's the sweeter the victory now

(CHORUS)















Handout B

.

•

.

	win try try	get it persecution can get dream
	know succeed bui	It lose victory mind opposition battle
1.	You	it if you really want.
	But you must	
3.	You'll	at last!
4.		you must bear.
5.	or	lose, you've got to get your share.
,).	Got your	set on a
r •	You can	though hard it may seem now.
3.	I it	. Listen!
	Rome was not	in a day.
} .		
		will come your way.

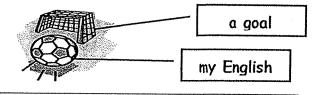
Handout D

Goals



Why do you study English? What are your English goals?

I have goals for learning English.



1. Housing - I want to talk to people about my home.



2. Transportation - I want to speak with people about transportation.



3. Work - I need to learn English to get a better job.



4. US Money - I want to understand money in the USA.



5. Family - I want to talk about my family with other people.



B.	How will you learn English?	Handout D
1.	I will come to my English class.	
2.	I will watch TV and DVDs in English.	
3.	I will listen to the radio and to CDs in English.	
4.	I will read books, newspapers, and magazines in English.	
5.	I will practice conversation in English with other people.	Jog get
6.	I will practice writing in English.	
7.	I will practice English on the computer and on the internet.	
8.	What else will you do? I will	

6. Health - I want to talk to the doctors and the nurses.

Handout D



7. Shopping and Saving - I want to talk to people at stores and banks.





8. Community - I want to communicate with the people in my community. I want to have friends in this country.







9. School - I want to talk to my children's teachers. I want to help my children with their homework.



10. The Weather, the Seasons, and Time – I want to communicate ideas about the weather, the seasons, and time.



Do you have other English goals?

What resources (people and things) will help you learn English?

These resources will help me learn English.

my teacher	my lessons	myself	my classmates	English books
a dictionary	the library	newspapers	TV	the radio
English CDs	English DVDs	magazines	my family	a computer

To learn English I will need _____

What will happen when your reach your goal?

- 1. I will talk to people about my home.
- 2. I will speak with people about transportation.
- 3. I will get a better job.
- 4. I will understand money in the USA.
- 5. I will talk about my family with other people.
- 6. I will talk to the doctors and the nurses.
- 7. I will talk to people at stores and banks.
- I will communicate with the people in my community.
 I will have friends in this country.
- 9. I will talk to my children's teachers.

I will help my children with their homework.

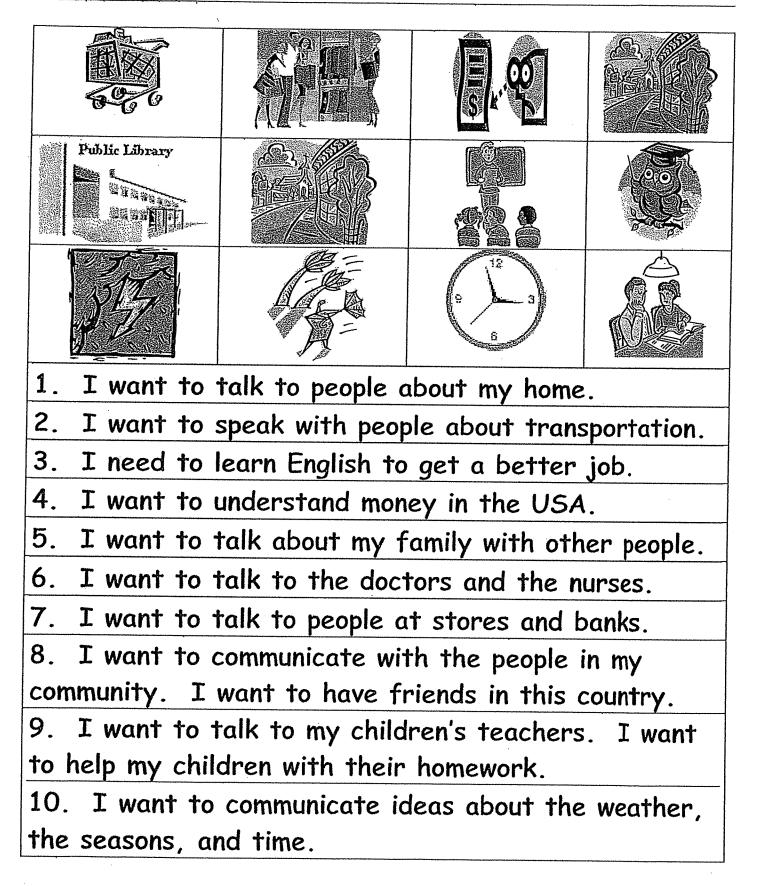
10. I will communicate ideas about the weather, the seasons, and time.

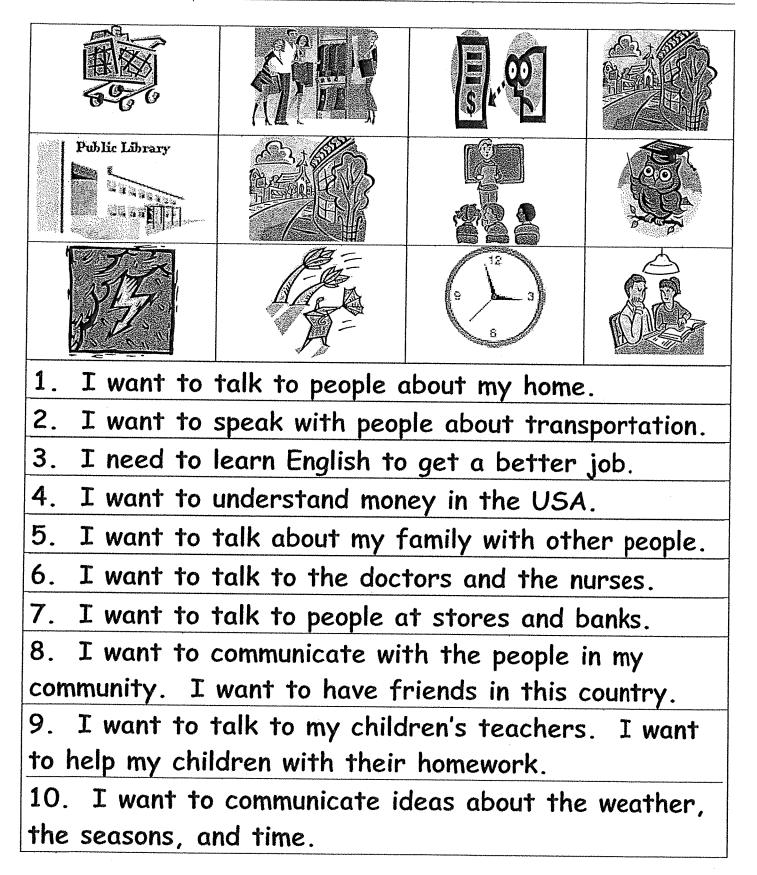




Extra Practice Activity: Cut out and match pictures, words and sentences

]	
Housing	Transportation	Work	US Money
Family	Health	Shopping and Saving	Community
School	The Weather, the Seasons, and Time		
	MA		
	· ·		
			(Ist






PWCS Adult Education ESOL Program Our Voices, Our Lives, Our Community Curriculum

Handout G

What Do You Need To Study?



Write two choices. 1.

2. _____